


ADNZ|RESENE ARCHITECTURAL DESIGN AWARDS 2015




wike V

Court yard entertainment area



rth Elevati

Overview -



Coastal Retreat, Coast Development Papamoa Signature Homes Tauranga 216 m² <u>Consultants:</u> KirkRoberts Consulting Engineers Ltd. <u>Photographs:</u> Amanda Aitken Photography Team at Signature Homes Tauranga

Floor Area:

Architecture drafting interior <u>Architectural</u> Maurice Regeer 123 Boucher Avenue, Te Puke 3119 Designer: <u>Project:</u> <u>Client:</u>

<u>Credits:</u> package of design, interior, and landscaping with a high level of finish. The fact that the

shows it ticks all the boxes.

house sold on the first day open to the public,




S,



RESIDENTIAL NEW HOME BETWEEN 150M² AND 300M²ARCHITECTURAL DESIGN AWARD



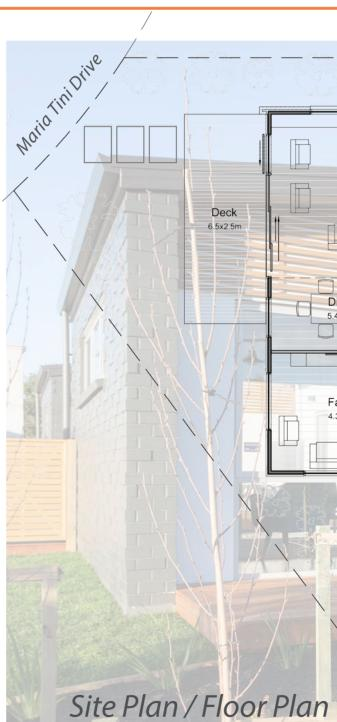
The black and white contrast reflects the contradictions in the house. As a showhome it wants to show off but as a home it has to provide shelter. The charcoal brick has a solid look, but on closer inspection it has texture that makes it softer. The bright white plaster gets its softness from the timber screen features. The timber also ties in the court yard deck area. Together the mono-pitch roofs form an open but private, compact but spacious home.





On this beach location outdoor entertainment is hugely important, therefor the hub of the house is the kitchen / courtyard area with it's big fire place. Indoor flows into outdoor and seamlessly into indoor again.

The design had to solve the showhome problem of being open and inviting and private at the same time. On top of that there was this odd shape section with 2 possible street entries. By making the main entrance on the Grenada Street side we opted for a more private look from that side. Placing the master bedroom and en suite in a separate wing gives it the much needed privacy. The other bedrooms are pushed into the south corner of the section but have a small private garden patch. Placing the u-shape plan into the triangular section made it possible to create small look-at gardens at the right places to extend the views and give a sense of being surrounded by nature. The landscaping has been designed as a vital part of the (interior of the) house.





ADNZ|RESENE ARCHITECTURAL DESIGN AWARDS 2015





\bigcirc Courtyard Master Bedroom ounge 7.6x6.2m 5.4x5.0m F Deck 6.5x2.5m Ensuite 3.6x1.8m $\Theta \Theta$ Street Entry Dining 5.4x2.2m enada Kitchen 2.6x3.5m 5 Family Garage 4.3x3.6n Drivewa .0x6.0m Laundry Service court Bedroom 3 Bedroom 2 2.7x1.7m 3.8x3.2m 3.8x3.2m N

5,

4

RESIDENTIAL NEW HOME BETWEEN 150M² AND 300M² ARCHITECTURAL DESIGN AWARD